# A New High Efficiency Segmented Thermoelectric Unicouple

T. Caillat, J.- P. Fleurial, G. J. Snyder, A. Zoltan, D. Zoltan, and A. Borshchevsky

Jet Propulsion Laboratory/California Institute of Technology, 4800 Oak Grove Drive, Pasadena, CA 91109, USA

# **ABSTRACT**

To achieve high thermal-to-electric energy conversion efficiency, it is desirable to operate thermoelectric generator devices over large temperature gradients and also to maximize the thermoelectric performance of the materials used to build the devices. However, no single thermoelectric material is suitable for use over a very wide range of temperatures (~300-1000K). It is therefore necessary to use different materials in each temperature range where they possess optimum performance. This can be achieved in two ways: 1) multistage thermoelectric generators where each stage operates over a fixed temperature difference and is electrically insulated but thermally in contact with the other stages 2) segmented generators where the p- and n-legs are formed of different segments joined in series. The concept of integrating new thermoelectric materials developed at the Jet Propulsion Laboratory into a segmented thermoelectric unicouple has been introduced in earlier publications. This new unicouple is expected to operate over a 300-973 K temperature difference and will use novel segmented legs based on a combination of state-of-the-art thermoelectric materials and novel p-type Zn<sub>4</sub>Sb<sub>3</sub>, p-type CeFe<sub>4</sub>Sb<sub>12</sub>-based alloys and n-type CoSb<sub>3</sub>-based alloys. A conversion efficiency of about 15% is predicted for this new unicouple. We present in this paper the latest experimental results from the fabrication of this unicouple, including bonding studies between the different segments of the p-legs, nlegs, and p-leg to n-leg interconnect.

### INTRODUCTION

Although applications of thermoelectric generation have been somewhat limited, primarily because of its relatively low efficiency, there has recently been renewed interest mostly due to emerging energy saving and environmental issues. A number of new potential applications have been cited in the literature [1], ranging from recovering waste heat from various industrial heatgenerating processes, to using waste heat generated by vehicle exhaust to replace or supplement the alternator and thus decrease fuel consumption [2]. To achieve high efficiency, it is desirable to operate thermoelectric generator devices over large temperature differences and also to maximize the thermoelectric performance of the materials used to build the devices. One way to improve the efficiency is by segmenting the n- and p-

legs of the unicouple into several segments made of different materials to increase the average thermoelectric figure of merit of the legs and operate the unicouple over a relatively large temperature gradient. Examples of this segmentation have recently appeared in the literature [3,4]. In these studies, the thermoelectric materials under investigation are state-of-the-art Bi<sub>2</sub>Te<sub>3</sub>, FeSi<sub>2</sub>, PbTe, and Si-Ge alloys. We have recently proposed a new version of a segmented thermoelectric generator utilizing advanced thermoelectric materials with superior thermoelectric figures of merit [5,6,7,8]. The concept is briefly described in this paper and the results of the unicouple thermoelectric efficiency optimization are reported. Some results of an ongoing effort to fabricate this new unicouple are also presented.

# CONCEPT AND OPTIMIZATION OF THE UNICOUPLE GEOMETRY AND EFFICIENCY

The segmented unicouple under development at the Jet Propulsion Laboratory (JPL) incorporates a combination of state-of-the-art thermoelectric materials and novel p-type Zn<sub>4</sub>Sb<sub>3</sub>, p-type CeFe<sub>4</sub>Sb<sub>12</sub>-based alloys and n-type CoSb<sub>3</sub>-based alloys developed at JPL [5,6]. The unicouple is illustrated in Figure 1. In a segmented generator as depicted in Figure 1, each section has the same current and heat flow as the other segments in the same leg. Thus in order to maintain the desired temperature profile (i.e. keeping the interface temperatures at their desired level) the geometry of the legs must be optimized. Specifically, the relative lengths of each segment in a leg must be adjusted, primarily due to differences in thermal conductivity, to achieve the desired temperature gradient across each material. The ratio of the cross sectional area between the n-type and p-type legs must also be optimized to account for any difference in electrical and thermal conductivity of the two legs.

An approximate solution of the final geometry using the above considerations is straightforward, but does not include smaller contributions such as the Peltier and Thompson effects. A semianalytical approach to the problem is given by Swanson et al. [9] that includes smaller effects such as the Peltier and Thompson contributions and contact resistance in order to optimize and calculate the expected properties of the device. For each segment, the thermoelectric properties are averaged for the temperature range it is used. At each

junction (cold, hot, or interface between two segments), the relative lengths of the segments are adjusted to ensure heat energy balance at the interface. Without any contact resistance between segments, the efficiency is not affected by the overall length of the device; only the relative length of each segment needs to be optimized. The total resistance and power output, however, does depend on the overall length and cross sectional area of the device. The calculated optimized thermoelectric efficiency is about 15% [7,8] with the hot junction at 973K and the cold junction near room temperature. The optimal geometry is illustrated in Figure 1.

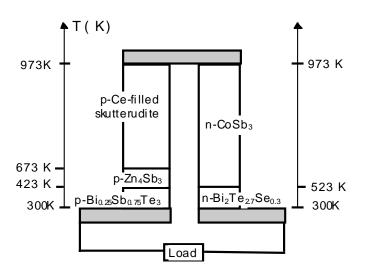


Figure 1. Illustration of the advanced unicouple incorporating new high performance thermoelectric materials. The relative lengths of each segment are drawn to scale. The calculated thermoelectric efficiency is 15%.

High contact resistance between the thermoelectric segments can dramatically reduce the efficiency of a generator. This is illustrated in Figure 2 which shows the calculated thermoelectric efficiency as a function of the electrical contact resistance (in the calculation, the same contact resistance value was assumed for all the junctions of the unicouple). As shown by the calculation low contact resistance, less than about 20  $\mu\Omega c^{m2}$ , is required to keep the efficiency from being significantly degraded by the contact resistance. This requirement is typical for Si-Ge-based thermoelectric generators developed in the past and can be achieved with careful consideration of the contacting method and material as we will describe in the following section.

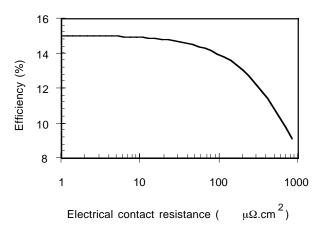


Figure 2. Thermoelectric efficiency as a function of electrical contact resistance (the same contact resistance was taken for each of the junctions in the calculations).

#### **BONDING STUDIES**

To fabricate the unicouple, one needs to develop bonding techniques and materials to connect the various segments together as well as to the interconnects. In order to maximize the efficiency of the device, the bonds must have electrical contact resistance lower than 20  $\mu\Omega$ cm<sup>2</sup>. In addition, the bonds must be mechanically stable at the temperature of operation and also act as a barrier diffusion to prevent any potential diffusion across the junction of the two materials to be bonded which would potentially deteriorate the thermoelectric properties of these materials. All bonding tests were conducted by hot-pressing fine powder of each material with a thin metal interface layer (~25 μm) in a form of a foil. A mechanically stable and low contact resistance bond can be formed only if some reaction between the two materials and the foil occurs. The interface region created should also have a thermal expansion coefficient similar or intermediate to the materials to be bonded. The pressing was conducted in a graphite die with graphite punches in an Ar atmosphere. After pressing, a small strip of the samples was polished along the pressing axis to reveal the microstructure of the junction which was investigated by both optical microscopy and electron microprobe analysis. In addition, the electrical contact resistance was measured by a four probe technique up to the predicted optimum temperature of operation. One voltage probe is located at one end of the sample while the second probe can move along the sample. The variations of the electrical contact resistance is therefore recorded as a function of the distance of the moving probe to the fixed probe. Several brazing/contacting materials were investigated for each junction and under various pressing conditions (i.e. temperature and pressure) to obtain optimum material density and bond quality.

The best results obtained to date are shown in Figures 3 through 7. For the interconnect on the hot side. No

metal was used successfully connected to CoSb<sub>3</sub> and CeFe<sub>4</sub>Sb<sub>12</sub> using a Cu<sub>28</sub>Ag<sub>72</sub> alloy. Microstructure and microprobe analysis showed that the bonds were of good quality and that Cu and Ag diffusion in the skutterudite samples was confined within the  $\sim 50~\mu m$ layer next to the Nb disk. The electrical contact resistance was measured up to the maximum projected temperature of operation (700°C) and was found to be less than 20  $\mu\Omega c^{m2}$ . Pd was successfully used as an interface material between Zn<sub>4</sub>Sb<sub>3</sub> and Bi<sub>0.25</sub>Sb<sub>0.75</sub>Te<sub>3</sub> and between  $CoSb_3$  and  $Bi_2Te_{2.7}Se_{0.3}$ . The results of electrical contact resistance measurements are shown in Figures 5 and 6. They show that the contact resistance was minimal and below the 20  $\mu\Omega c^{m2}$  threshold. In addition, microprobe analysis showed that Pd provides a good diffusion barrier. Finally, the Zn<sub>4</sub>Sb<sub>3</sub> and CeFe<sub>4</sub>Sb<sub>12</sub> samples were connected using a Pd<sub>70</sub>Ag<sub>30</sub> alloy. The results of electrical contact resistance measurements are shown in Figure 7. Pd<sub>70</sub>Ag<sub>30</sub> alloy was found to provide a low electrical contact resistance bond and very limited cross diffusion was observed by microprobe analysis.

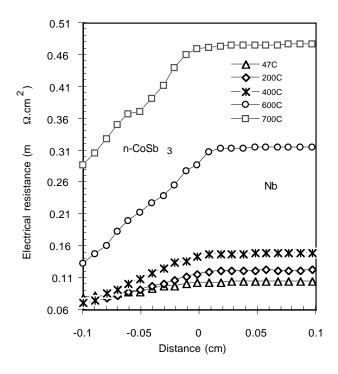


Figure 3. Electrical contact resistance as a function of distance for a n-CoSb $_3$ /Nb junction using a Cu $_{28}$ Ag $_{72}$  alloy interface. The origin corresponds to the interface position.

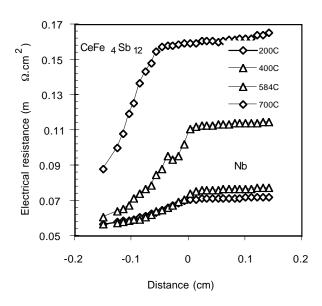


Figure 4. Electrical contact resistance as a function of distance for a p-CeFe $_4$ Sb $_{12}$ /Nb junction using a Cu $_2$ Ag $_{72}$  alloy interface. The origin corresponds to the interface position.

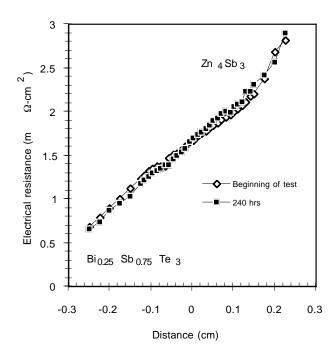


Figure 5. Electrical contact resistance as a function of distance for a p- $Zn_4Sb_3/p$ - $Bi_{0.25}Sb_{0.75}Te_3$  junction using a Pd interface. The origin corresponds to the interface position. The test was conducted at 150°C.

.Figure 6. Electrical contact resistance as a function of distance for a n-CoSb $_3$ /n-Bi $_2$ Te $_{2.7}$ Se $_{0.3}$  junction using a Pd interface. The origin corresponds to the interface position.

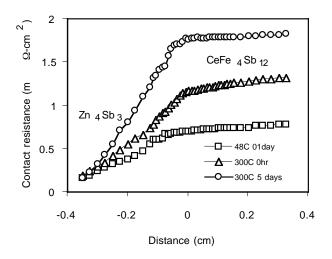


Figure 7. Electrical contact resistance as a function of distance for a p-CeFe $_4$ Sb $_{12}$ /p-Zn $_4$ Sb $_3$  junction using a Pd $_{70}$ Ag $_{30}$  alloy interface. The origin corresponds to the interface position.

# CONCLUSION

A new segmented thermoelectric unicouple is currently being developed with a predicted efficiency of about A number of materials were identified for connecting the various segments of the unicouple together. The resulting junctions were found to be of good mechanical stability and to possess low electrical contact resistance. Limited diffusion was also observed which is essential to prevent any degradation of the thermoelectric properties of the various segments. For the connections of the n- and p-type Bi<sub>2</sub>Te<sub>3</sub> lower segments of the unicouple to cold side substrate, we are planning to use conventional soldering techniques using Bi-Sn as a solder and Ni as a diffusion barrier. This will be the last step to complete the fabrication of the unicouple. Thermal and electrical performance tests are now in progress.

## **ACKNOWLEDGMENTS**

This work was carried out at the Jet Propulsion Laboratory/California Institute of Technology, under contract with the National Aeronautics and Space Administration. This work is supported by the U. S. Defense Advanced Research Projects Agency, Grant No. E748.

# **REFERENCES**

- [1] Proceedings of the XVI International Conference on Thermoelectrics, IEEE Catalog Number 98TH8365, May 24-28, Nagoya, Japan, 1998.
- [2] D. T. Morelli, (1997) 'Advanced Thermoelectric Materials and Systems for Automotive Applications in the Next Millennium', in Proceedings of Materials Research Society, T. Tritt, M. G. Kanatzidis, H. B. Lyon, Jr., and G. D. Mahan, eds., Symposium Proceedings Vol. 478, 1997,

- pp. 297-307.
- [3] J. Schilz, L. Helmers, Y. S. Yang, Y. Noda, and M. Niino, "Bismuth Telluride/Iron Disilicide Segmented Thermoelectric Elements: Patterning, Preparation and Properties', Proceedings of the XVI International Conference on Thermoelectrics, IEEE Catalog Number 97TH8291, August 26-29, Dresden, Germany, 1997, pp. 375-378.
- [4] Y. S. Yang, M. Niino, I. A. Nishsida, J. Yoshino, 'Development and Evaluation of 3-Stage Segmented Thermoelectric Elements', Proceedings of the XVI International Conference on Thermoelectrics, IEEE Catalog Number 98TH8365, May 24-28, Nagoya, Japan, 1998, pp. 429-432.
- [5] J. -P. Fleurial, A. Borshchevsky, and T. Caillat, "New Thermoelectric Materials and Devices for Terrestrial Power Generators', in Proceedings of the 1st Conference on Synergistic Power and Propulsion Systems Technology, M. S. El-Genk editor, American Institute of Physics, New York, AIP Conf. Proc. No. 387, 1, 1997, pp. 293-298.
- [6] J. -P. Fleurial, A. Borshchevsky, T. Caillat, and R. Ewell, 'New Materials and Devices for Thermoelectric Applications', in Proceedings of the 32nd Intersociety Energy conversion Engineering Conference, American Institute of Chemical Engineers, New York, 2, 1997, pp. 1080-1085.
- [7] T. Caillat, A. Borshchevsky, and J. -P. Fleurial, 'Development of High Efficiency Thermoelectric Generators Using Advanced Materials', Proceedings of the 15th Symposium on Space Nuclear Power and Propulsion, Mohamed S. El-Genk editor, AIP proceedings No. 420, Albuquerque, New Mexico, USA, (1998), pp. 1647-1651.
- [8] T. Caillat, J. -P. Fleurial, G. J. Snyder, A. Zoltan, D. Zoltan, and A. Borshchevsky, 'Progress in the Development of High Efficiency Segmented Thermoelectric Generators', Proceedings of the 16th Symposium on Space Nuclear Power and Propulsion, AIP Proceedings 458, Mohamed S. El-Genk editor, Albuquerque, New Mexico, USA, 1999, pp. 1403-1408.
- [9] B. W. Swanson, E. V. Somers, R. R. and Heike, 'Optimization of a Sandwiched Thermoelectric Device', Journal of Heat Transfer, 1961, pp. 77-82.